

Sally Davies

Leadership Development Programme

360 Degree Feedback

23 June 2021





Reporting Sections Selected

23rd June 2021



Respondents & Measurements

- Report Criteria
- Measurements
- Rating System

This section describes how many people completed the questionnaire, the evaluation areas used and the number of questions asked within each area. It also covers the rating system that was used.

Spider Diagram

At a glance you can easily compare the average scores for each of the evaluation areas. It also provides an overall average for all of the areas combined, the percentage of participants who completed the questionnaire and the differences in scores between self-assessor and responders.

Summary

This highlights the average rolled up scores for each evaluation area shows the differences between self-assessor scores and their responders in a bar chart.

Breakdown

Here you can drill down into specific questions asked throughout the questionnaire and see the quantitative scores and any comments relating to each of them.

Feedback / Comments

This shows only those questions that required comments from the responders. They are all placed together in this area. These would have also been covered in the "Breakdown" section but have been grouped so you can see all the qualitative feedback, comments and inputs together.

Highs & Lows

This area lists the 5 highest scoring questions and the 5 lowest scoring questions from the campaign so that you can easily identify those that are scoring well, and those which may need improvement.

Respondents & Measurements





23rd June 2021

Report Criteria

This report has been generated using data returned from the following:

5 5 1 Self assessor Staff Peer Manager

Measurements

The total number of questions/statements asked was 83

The following are the evaluation areas used and the number of questions/statements in each:

8 Leadership **Leading Change**

9 6 Relationships Communication

8 12

People Development Managing Performance

Managing Resources Managing Meetings

7 5

Decision Making Customer Focus

11 Continuous Improvement & Quality

Rating System

Below is the ratings system that was used. Scores ranged from 0 to 10, 10 being the highest score.

Ratings key:

0 = Never/Not at all

10 = Always/Completely

Spider Diagram

23rd June 2021



This chart rolls up all of the answers within each area to give an overall average.

Respondents

Self Assessment

Score Difference

100%

Avg Overall Score

100% 9.5
Completed Avg Overa

-3.4

Participants









This summary shows the average rolled up scores for that particular area for all of the questions/statements combined.







Area	Self Score	Avg Respondents	Difference
Leadership	9.00	8.56	+0.44
Leading Change	9.57	5.69	+3.88
Communication	9.11	6.25	+2.86
Relationships	10.00	5.82	+4.18
People Development	9.50	5.82	+3.68
Managing Performance	9.58	4.55	+5.03
Managing Resources	9.60	6.98	+2.62
Managing Meetings	9.20	7.98	+1.22
Decision Making	9.57	5.04	+4.53
Customer Focus	9.80	7.00	+2.80
Continuous Improvement & Quality	9.75	5.50	+4.25

The purpose of this leaderboard is to illustrate the differences between how you scored yourself and the average results from all of the respondents as a whole.

The table above highlights the areas where the respondents scored you LESS than your own self assessment and also those areas where they marked you HIGHER than your own self assessment.

Key:

 $Positive\ Difference\ represents\ where\ your\ respondents\ have\ marked\ you\ higher\ than\ your\ own\ score.$

Negative Difference represents where you have marked yourself higher than the respondents score.

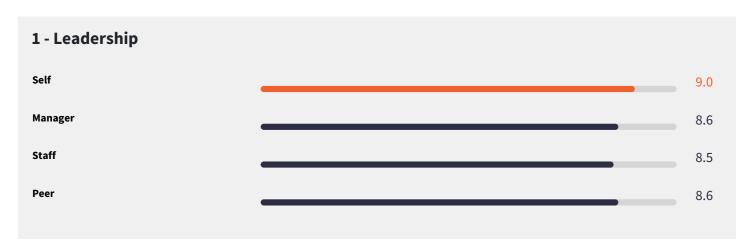
This section provides you with a breakdown of the results for each question/statement.





This section provides you with a breakdown of the results for each question/statement

0 = question not answer 0 = question was answered



1.1 - Is seen as a "leader" rather than a "manager"



1.2 - Acts as a role model for the desired level of performance












1.4 - Takes personal accountability for making things happen



1.5 - Motivates people to do the best they can



1.6 - Empowers others to take action and resolve issues

Self		9.0
Manager		8.0
Staff		8.4
Peer		9.0






1.7 - Confronts potential people problems early



1.8 - Works with team members to resolve conflict









2.1 - Is positive towards change



2.2 - Communicates the reasons behind change



2.3 - Prepares people to cope with continuous changes

Self		10.0
Manager		5.0
Staff		5.6
Peer		5.8










2.5 - Identifies and removes barriers to effective change



2.6 - Enables change




2.7 - Follows through on change initiatives

Self	10.0
Manager	5.0
Staff	5.4
Peer	6.0








3.1 - Tailors communication in terms of both message and delivery to the audience



3.2 - Has open lines of communication throughout their team



3.3 - Has processes in place to identify their staff's needs

Self		9.0
Manager		6.0
Staff		6.6
Peer		6.8











3.5 - Makes complex things simple for the benefit of others



3.6 - Keeps people up to date with information



3.7 - Shows sensitivity to their team's needs and interests and manages them effectively

Self		9.0
Manager		6.0
Staff		6.4
Peer		6.8



3.8 - Presents information clearly, concisely, accurately and in ways that promote understanding



3.9 - Show empathy with others' needs, feelings and motivations and takes an active interest in their concerns









4.1 - Establishes effective internal networks



4.2 - Develops productive working relationships with others



4.3 - Balances conflicting agendas

Self		10.0
Manager		6.0
Staff		6.0
Peer		6.0










4.5 - Values the diverse inputs of others



4.6 - Uses relationships effectively to get things done









5.1 - Believes in developing their staff



5.2 - Continually learns from experience




5.3 - Creates a working environment that encourages continuous learning

Self		10.0
Manager		5.0
Staff		6.0
Peer		6.0











5.5 - Supports the development of others



5.6 - Has a development plan in place for all of their staff




5.7 - Supports others to take responsibility for their own development

Self		10.0
Manager		6.0
Staff		5.8
Peer		6.0






5.8 - Develops the team as a whole









6.1 - Develops team delivery plans that are aligned to the organisation's strategy



6.2 - Effectively plans work schedules



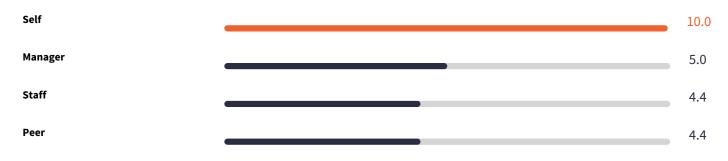
6.3 - Ensures that work is fairly allocated across the team

Self	9.0
Manager	4.0
Staff	4.8
Peer	4.4

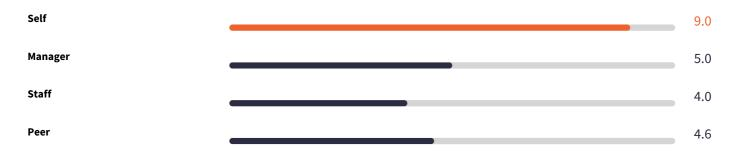




6.4 - Monitors the progress and quality of the work



6.5 - Reviews and updates work plans in the light of developments



6.6 - Provides people with an appropriate level of support



6.7 - Effectively delivers results through others

Self	9.0
Manager	4.0
Staff	4.2
Peer	4.6

Staff

Peer



4.8

4.6

6.8 - Identifies problems that are affecting people's performance

Self

Manager

4.0

Staff

Peer

4.6

6.9 - Effectively deals with performance issues

Self

Manager

5.0

6.10 - Supports others to resolve performance issues

 Self
 9.0

 Manager
 4.0

 Staff
 4.2

 Peer
 4.6

6.11 - Coaches their team to better performance

 Self

 Manager

 Staff

 Peer






6.12 - Provides constructive performance feedback











7.1 - Accurately identifies the resources needed to do the job



7.2 - Manages their resources well



7.3 - Effectively calls upon resources outside of their own area

Self		10.0
Manager		7.0
Staff		7.0
Peer		7.0





7.4 - Manages projects effectively

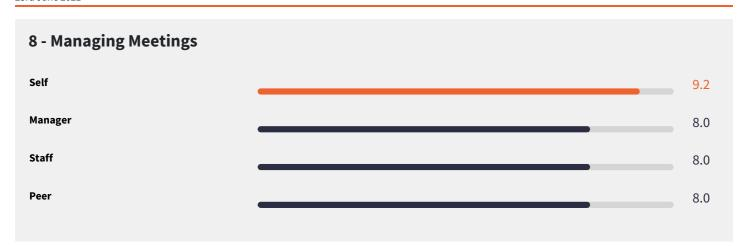


7.5 - Creates a resource plan of the what, who and when









8.1 - Prepares well for meetings



8.2 - Leads effective meetings



8.3 - Ensures time in meetings is well spent

Self		9.0
Manager		8.0
Staff		8.0
Peer		8.0






8.4 - Makes a valuable contribution to meetings




8.5 - Builds on the contributions of others










9.1 - Is not scared to make a decision



9.2 - Is someone to go to when a decision needs to be made



9.3 - Takes tough decisions in absence of complete data

Self		10.0
Manager		5.0
Staff		5.0
Peer		5.0





9.4 - Makes unpopular decisions when necessary



9.5 - Makes sound decisions



9.6 - Communicates the reasons why behind decisions




9.7 - Weighs up the pros and cons before making a decision


Self		10.0
Manager		5.0
Staff		5.0
Peer		5.0








10.1 - Knows their external operating environment/marketplace



10.2 - Ensures business processes deliver against customer needs



10.3 - Understands the need and expectations of their customers

Sett		9.0
Manager		7.0
Staff		7.0
Peer		7.0





10.4 - Puts the customer at the forefront of their teams goals and activities



10.5 - Is a role model for delivering excellent service to customers










11.1 - Promotes a drive for quality within their area



11.2 - Encourages creative thinking and innovation through their team



11.3 - Welcomes new ideas & ways of working

Sett		9.0
Manager		5.0
Staff		5.6
Peer		5.8






11.4 - Creates a culture of continuous improvement



11.5 - Has a commitment to quality within their team



11.6 - Continually looks to improve the processes of their team




11.7 - Is committed to quality in all that they do personally

Self		10.0
Manager		5.0
Staff		5.6
Peer	-	5.8



11.8 - Sees through ideas and makes them become a reality



11.9 - What should you/the participant start doing more of?
Self
"More development/succession planning of Managers & Team Managers."
Manager
"Push things forward on own initiative & identify opportunities for improvement"
Staff
"Coaching"
"Assessing for improvements in the department"
Peer
"Great meetings - well structured"



Peer



11.10 - What should you/the participant stop doing?
Self
"I would appreciate others feedback on this but I do feel like I should have more conviction in my decisions."
Manager
"Failing to push things forward"
Staff
Peer
"Being indecisive"
11.11 - What should you/the participant continue doing?
11.11 - What should you/the participant continue doing? Self
Self
Self "Spending time with each of my team members at all levels regularly."
Self "Spending time with each of my team members at all levels regularly." Manager

Feedback / Comments





Continuous Improvement & Quality

What should you/the participant start doing more of?
Self
"More development/succession planning of Managers & Team Managers."
Manager
"Push things forward on own initiative & identify opportunities for improvement"
Staff
"Coaching"
"Assessing for improvements in the department"
Peer
"Great meetings - well structured"
What should you/the participant stop doing?
Self
"I would appreciate others feedback on this but I do feel like I should have more conviction in my decisions."
Manager
"Failing to push things forward"
Staff Peer
"Being indecisive"
peliiR liinecraise

Feedback / Comments



23rd June 2021

What should you/the participant continue doing?
Self
"Spending time with each of my team members at all levels regularly."
Manager
"Making considered technical decisions Networking in the wider business Being receptive to new ideas"
Staff
"Continue as is"
Peer



High

Below are the 5 highest scoring questions/statements. Average scores are calculated to include the self-assessor and participants.



Highs & Lows



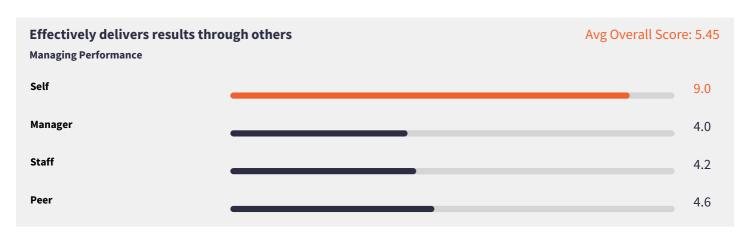


8.0



Low

Below are the 5 lowest scoring questions/statements. Average scores are calculated to include the self-assessor and participants.



Highs & Lows





23rd June 2021 Avg Overall Score: 5.45 Supports others to resolve performance issues **Managing Performance** Self 9.0 Manager 4.0 Staff 4.2 Peer 4.6 Ensures that work is fairly allocated across the team Avg Overall Score: 5.55 **Managing Performance** Self 9.0 Manager 4.0 Staff 4.8 Peer 4.4 Reviews and updates work plans in the light of developments Avg Overall Score: 5.65 **Managing Performance** Self 9.0 Manager 5.0 Staff 4.0 Peer 4.6 Identifies problems that are affecting people's performance Avg Overall Score: 5.70 **Managing Performance** Self 10.0 Manager 4.0 Staff 4.2 Peer 4.6